McPartland Lab

The Relationship between Irritability and Neural Response to Faces in Autistic Children: **Results from the Autism Biomarkers Consortium for Clinical Trials (ABC-CT)**

Yale Child Study Center

Franke, C. J.; Raffaele, C. T.; Chawarska, K.; Dawson, G.; Bernier, R. A.; Kleinhans, N.; Jeste, S.; Faja, S.; Dziura, J.; Naples, A.; Webb, S. J.; Sugar, C.; Shic, F.; Levin, A. R.; McPartland, J.

Background

- Prior literature has found prolonged P100 and N170 latencies faces in autistic children relative to non-autistic children;¹ howev research is needed to understand the heterogeneity in ea processing findings across studies.²
- Irritability, a transdiagnostic construct involving proneness to a low frustration tolerance, co-occurs in 10-25% of autistic individu
- In studies conducted in non-autistic samples, adolescents wi irritability had shorter N170 latencies to fearful, sad, and neutr while children with higher irritability had reduced P100 ampl angry faces relative to neutral faces when controlling for anxiety.
- Therefore, irritability may account for some of the individual diobserved in early face processing in autistic individuals.

Objectives

This research aimed to investigate relationships among irritabi amplitude and latency, and N170 latency to faces and non-faces sample of autistic children. It was hypothesized that higher irritability would predict:

- 1. shorter N170 latency to upright and inverted faces
- 2. lower P100 amplitude to upright and inverted faces
- 3. shorter P100 latency to upright and inverted faces

Methods

Participants

n (female:male)	Age in years (SD)	Full-Scale IQ (SD)	Irritability Z-Score (SD)
218 (54:164)	8.75 (1.61)	99.59 (17.65)	0.35 (1.08)

Table 1. Participant demographics.

- Data were collected from 280 autistic children during timepoint 1 of the Autism Biomarkers Consortium for Clinical Trials (ABC-CT).
- 218 participants were included in the current analyses (Table 1). Participants were excluded if a) a parent did not complete all questionnaires (n=4) or b) usable data was not collected during the Faces EEG experiment (n=58).

Clinical Measures

- All participants met diagnostic criteria for ASD and had IQs > 60.
- The Aberrant Behavior Checklist (ABC) and Child and Adolescent Symptom Inventory, 5th (CASI-5)parent-report edition children's questionnaires assess that internalizing and externalizing symptoms and behaviors.
- Irritability symptoms were measured using age-normed Z-scores from the ABC irritability C subscale. Generalized anxiety (GA) symptoms were measured using *CASI-5* GA T-scores.

Experimental Procedures

 Participants passively viewed three neutral female faces (upright and inverted) and three upright houses. 72 trials were presented for each stimulus type for a total of 216 trials (Fig. 1).

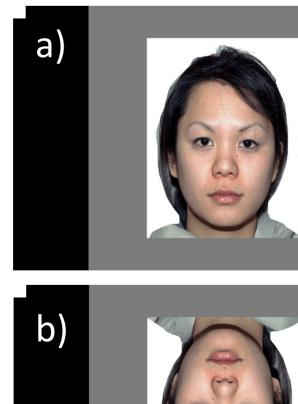




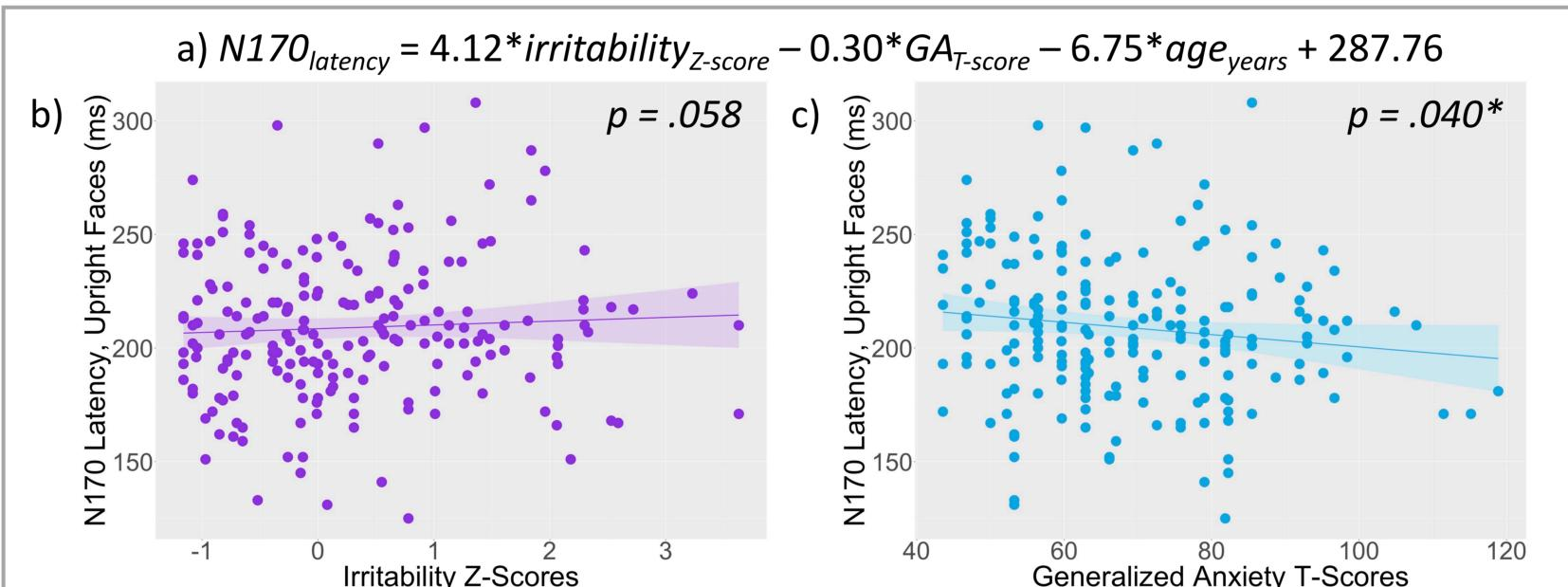
Figure Trial 1. Examples of the trial stimuli, including a) upright faces, b faces, and inverted upright houses.

stimuli.

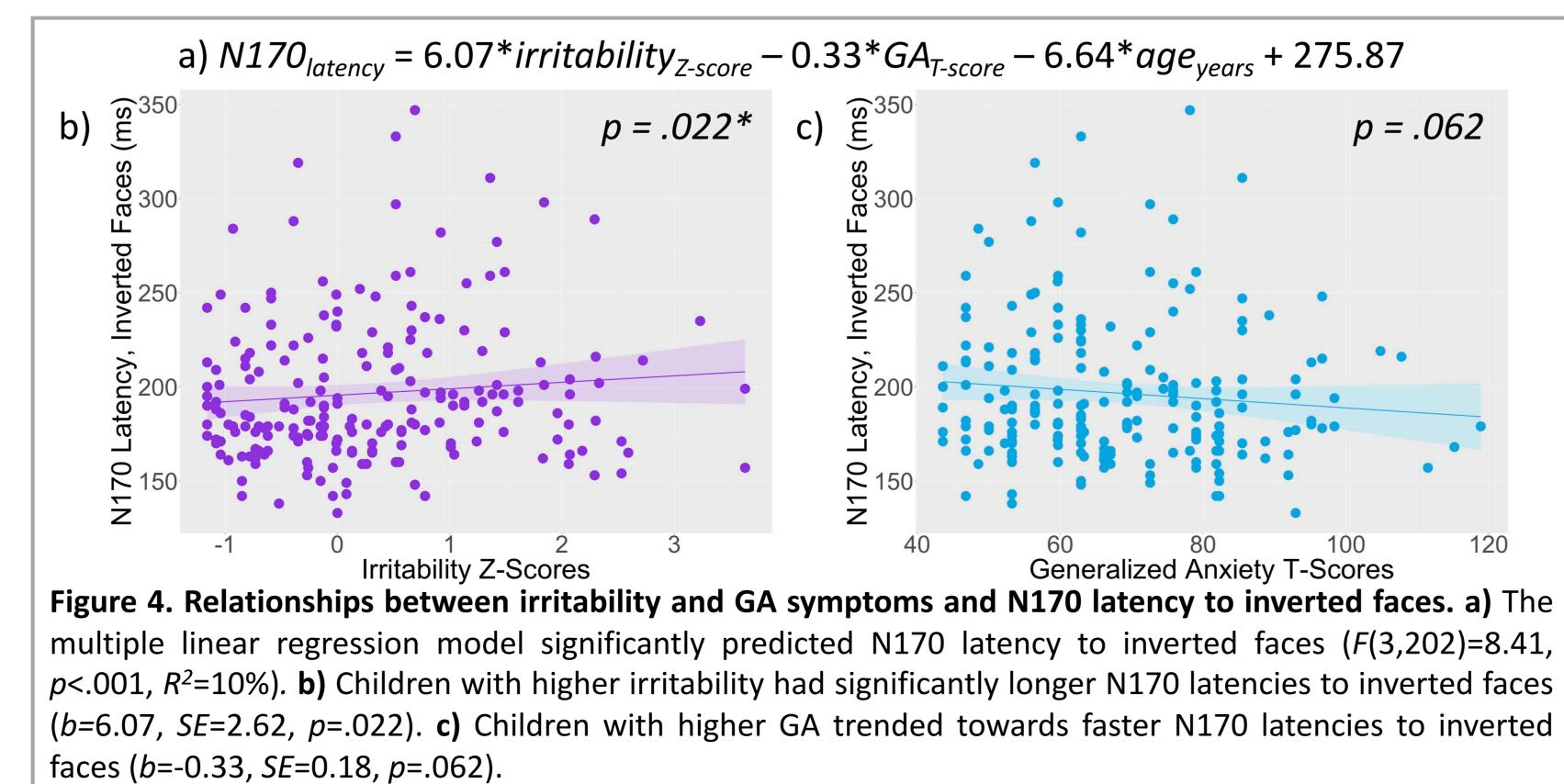
ot	ho	6
EL		

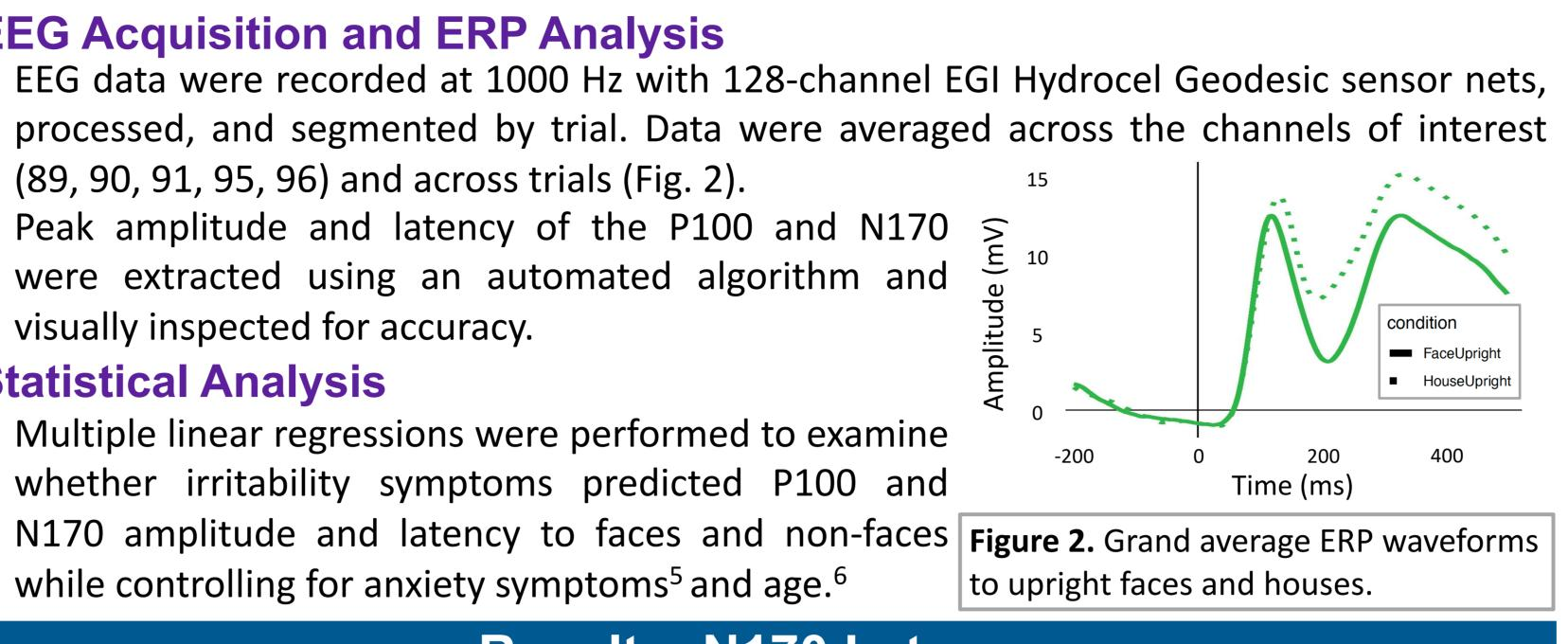
to upright ever, more early face anger and uals. ³ ith higher ral faces, ⁴ litudes to ⁵ ifferences	 EEG Acquisition and ERP Analysis EEG data were recorded at 1000 Hz with 128-char processed, and segmented by trial. Data were at (89, 90, 91, 95, 96) and across trials (Fig. 2). Peak amplitude and latency of the P100 and were extracted using an automated algorithm visually inspected for accuracy. Statistical Analysis Multiple linear regressions were performed to exa whether irritability symptoms predicted P100 N170 amplitude and latency to faces and non- while controlling for anxiety symptoms⁵ and age.⁶
	Results: N170
ility, P100 in a large	 Higher irritability was marginally associated with (Fig. 3b), while higher GA predicted significantly

Higher irritability was marginally associated with longer N170 latencies to upright faces (Fig. 3b), while higher GA predicted significantly shorter N170 latencies to upright faces (Fig. 3c).



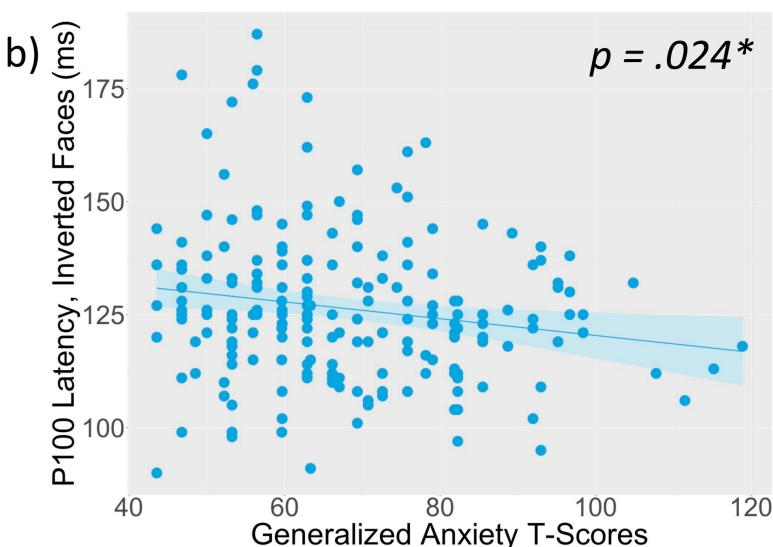
- Figure 3. Relationships between irritability and GA symptoms and N170 latency to upright faces. a) The multiple linear regression model significantly predicted N170 latency to upright faces (F(3,203)=11.56, p<.001, R²=13%). b) Children with higher irritability symptoms trended towards longer N170 latencies to upright faces (b=4.12, SE=2.16, p=.058). c) Higher GA levels predicted significantly faster N170 latencies to upright faces (*b*=-0.30, *SE*=0.15, *p*=.040).
- Children with higher irritability had significantly longer N170 latencies to inverted faces (Fig. 4b), while those with higher GA trended towards faster N170 latencies to inverted faces (Fig. 4c).





Results: N170 Latency

Generalized Anxiety T-Scores



- latencies to inverted faces (Fig. 5).

responses to faces in distinct ways.

- research conducted with a non-autistic sample.
- upright faces.
- lower anxiety levels.

- https://doi.org/10.1016/j.bpsc.2017.11.003
- https://doi.org/10.1016/j.euroneuro.2021.05.010
- https://doi.org/10.1002/dev.21930
- Psychiatry, 13. https://doi.org/10.3389/fpsyt.2022.841236

Funding for the Autism Biomarkers Consortium for Clinical Trials (ABC-CT) was provided by NIH U19 MH108206 (McPartland).







Results: P100 Amplitude and Latency

a) $P100_{latency} = 1.04^{*} irritability_{Z-score} - 0.17^{*}GA_{T-score} - 3.67^{*}age_{vears} + 169.72$

Figure 5. Relationship between GA symptoms and P100 latency to inverted faces. a) The multiple regression model linear significantly predicted P100 latency to inverted faces (*F*(3,203)=12.85, *p*<.001, *R*²=15%). **b**) Autistic children with higher GA levels had significantly faster P100 latencies to inverted faces (*b*=-0.17, *SE*=0.07, *p*=.024).

• Irritability and GA levels were not significant predictors of P100 amplitude in any condition or P100 latency to upright faces (all ps>.10). Irritability was not significantly related to P100 latency to inverted faces (p>.10); however, children with higher GA had significantly faster P100

Conclusions

• Irritability and GA were associated with autistic children's neural

• Higher irritability was associated with longer N170 latencies to upright and inverted faces, contradicting hypotheses based on prior irritability

• In contrast, higher GA predicted shorter N170 latencies to faces. Higher GA was also associated with shorter P100 latencies to inverted but not

• These findings suggest that autistic children with higher levels of anxiety may show more efficient processing of faces than autistic children with

Future research should consider the effects of co-occurring conditions when studying neural responses in autistic individuals.

References

L. Webb, S. J., Naples, A. J., Levin, A. R., Hellemann, G., Borland, H., Benton, J., . . . McPartland, J. C. (2023). The Autism Biomarkers Consortium for Clinical Trials: Initial evaluation of a battery of candidate EEG biomarkers. The American Journal of Psychiatry, 180(1), 41-49. <u>https://doi.org/10.1176/appi.ajp.21050485</u>

2. Kang, E., Keifer, C. M., Levy, E. J., Foss-Feig, J. H., McPartland, J. C., & Lerner, M. D. (2018). Atypicality of the N170 Event-Related Potential in Autism Spectrum Disorder: A Meta-analysis. Biological Psychiatry, 3, 657-666.

3. McCracken, J. T., Anagnostou, E., Arango, C., Dawson, G., Farchione, T., Mantua, V., . . . Veenstra-VanderWeele, J., & Group, T. I. E. A. W. (2021). Drug development for Autism Spectrum Disorder (ASD): Progress, challenges, and future directions. European Neuropsychopharmacology, 48, 3-31.

4. Martin, F., Pinnow, M., Getzmann, S., Hans, S., Holtmann, M., & Legenbauer, T. (2021). Turning to the negative: attention allocation to emotional faces in adolescents with dysregulation profile—an event-related potential study. Journal of Neural Transmission, 128, 381-392. https://doi.org/10.1007/s00702-021-02319-x 5. Deveney, C. M., Grasso, D., Hsu, A., Pine, D. S., Estabrook, C. R., Zobel, E., . . . Briggs-Gowan, M. J. (2019). Multi-method assessment of irritability and differential linkages to neurophysiological indicators of attention allocation to emotional faces in young children. Developmental Psychobiology, 62(5), 600-616.

6. Webb, S. J., Emerman, I., Sugar, C., Senturk, D., Naples, A. J., Faja, S., . . . McPartland, J. C., & the Autism Biomarkers Consortium for Clinical Trials. (2022). Identifying age based maturation in the ERP response to faces in children with autism: Implications for developing biomarkers for use in clinical trials. Frontiers in

Funding Sources

McPartland Lab mcp-lab.org mcp.lab@yale.edu

